

Mastering Unity Catalog

Lessons from Zalando's Adoption Journey

Sebastian Herold 2024-06-11



©2024 Databricks Inc. — All rights reserved

WHO AM I?

Sebastian Herold

- # Sr. Principal Engineer @ Zalando
- # 6y @ Zalando
 - # ML Productivity
 - # Streaming DWH
 - # Data Platform
- # 7y @ (Immo-)Scout24
 - # DataDevOps Manifesto
 - # Data Platform





Linkedin

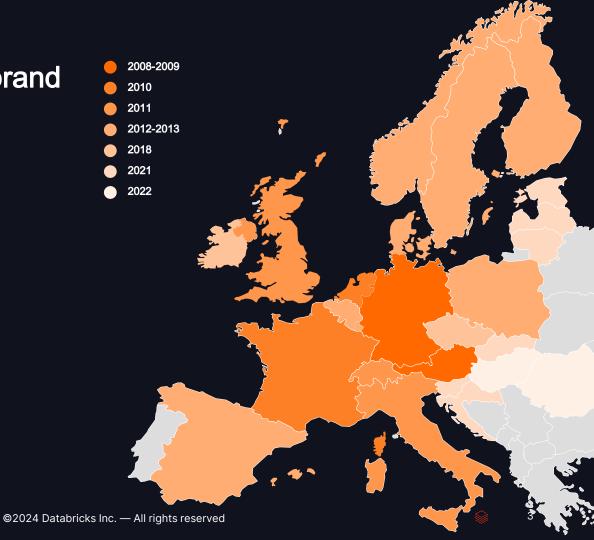
This is Zalando

We are the leading multi-brand fashion destination in Europe

>14bn

around 50m

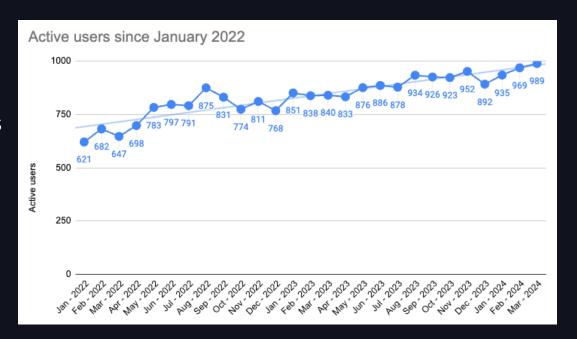
active customers



DATABRICKS ADOPTION

@Zalando

- >950 Monthly Active Users
- >300 Teams
- ~15,000 Jobs per day



Center of Innovation @ Databricks

- LakehouselQ
- LLM Training
- Description generation
- Serverless
- Databricks SQL Warehouse
- System Tables





One Central Technical Data Catalog

- Instead of >200 (see later)
- More transparency across teams
- Better data discovery
- Data sharing based on tables, not S3 paths

Fine-grained Data Access Control

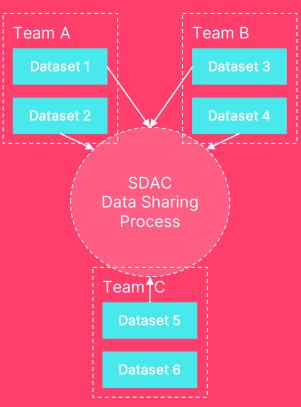
- Column-level Security
- **Row-level Security**
- **Automatic Access Provisioning**
- Integration with our Scalable


Data Access Control program



EXCURSION - Scalable Data Access Control (SDAC)

- The team is the security boundary!
- Fine-grained access control across all major data systems
- Column-level security e.g. for PII columns
- Row-level security e.g. for antitrust or consent
- Automatic data classification
- Simplified process for non-critical use cases





Data Lineage

- Automatic detection
- Relationships between tables
- Relationships between columns
- System table for export (in preview)

Access Control at the Catalog

- Not at the cluster anymore
- People can easily switch clusters
- Centralising clusters for efficiency



BASIC DESIGN PRINCIPLES

For Unity Catalog Adoption

Full Self-Service



Common actions can be done in autonomy without interacting with e.g. central teams.

Pre-defined Templates



All major functions are available as pre-defined templates or components and can be deployed via CI/CD in your team environment.

Security by Design



The design respects teams as security boundary. Data sharing between teams is only possible via SDAC processes.

UNITY CATALOG

Guiding Questions

1. How do we structure Unity Catalog?

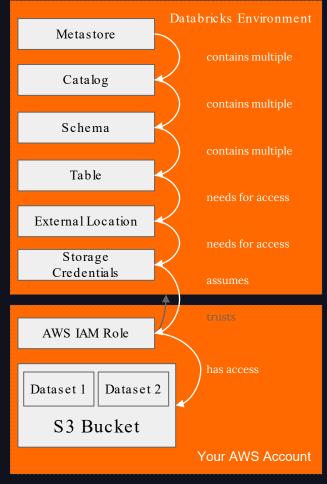
- 1. How do we map our security model (SDAC) to Unity Catalog?
- 1. How do we migrate our current model to the new model?



UNITY CATALOG

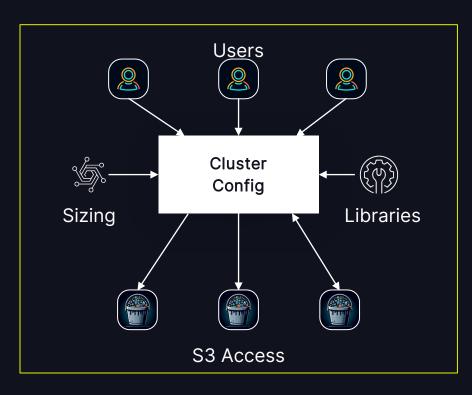
Recap: UC Structures

- 1. One Metastore per Region
- 2. Multiple Catalogs per Metastore
- 3. Schemas, Tables and Views inside Catalogs
- 4. Tables pointing to S3 paths via External Locations
- 5. External Locations managing S3 paths via Storage Credentials
- 6. Storage Credentials using AWS IAM roles to access S3 data
- 7. AWS IAM roles trust Databricks AWS account to access S3



CURRENT DATABRICKS SETUP

Cluster-centric Approach via Cluster Definitions



- Central Git Repo with JSON files
- Self-service through pull requests
- Cluster definition contains:
 - Owning team
 - Users having access to the cluster
 - Sizing (instance types, # nodes, ...)
 - Libraries
 - S3 Paths with read/write access
 - Access to AWS resources like SQS, IAM roles
 - Linked Data Processing Requests



CURRENT DATABRICKS SETUP

Cluster-central Approach via Cluster Definitions

What works well?

- Whole cluster config in one place
- Teams have independent clusters -no noisy neighbors
- People trigger changes via PRs
- People can start clusters or jobs on their own
- Individual Hive Metastores

What do we lack?

- All changes need to be approved by central team -> wait time
- No CLS/RLS due to direct S3 access
- No central clusters
 - O Less efficient
 - O Long cluster startup times
- >200 Hive Metastores



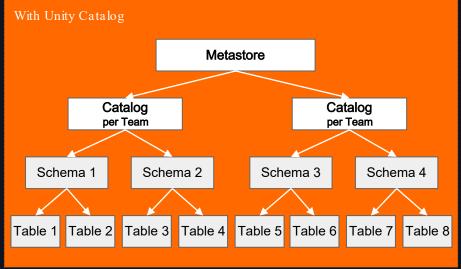
UNITY CATALOG

Catalog Model

Before

Without Unity Catalog Hive Metastore per Cluster Schema 1 Schema 2 Schema 3 Schema 4 Table 1 Table 2 Table 3 Table 4 Table 5 Table 6 Table 7 Table 8

After





Why are we not done yet?

CHALLENGES FOR OUR ADOPTION

Table Owners Can GRANT Access to Others

```
# create table
CREATE TABLE my_table1
# owners can share table with other people
GRANT SELECT ON my_table1 TO my-best-friend-user
```

BUT: SDAC should be the only process to grant access!

Option 1 - Reactive:

Monitoring of audit log if unauthorized GRANTs have been executed

Option 2 - By design:

Introduce Dynamic Views in a shared catalog under control of central team

Option 3 - The future:

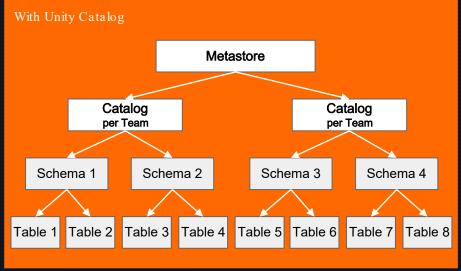
Wait for new policy framework (2025).

Team Catalogs + Shared Catalog

Before

Without Unity Catalog Hive Metastore per Cluster Schema 1 Schema 2 Schema 3 Schema 4 Table 1 Table 2 Table 3 Table 4 Table 5 Table 6 Table 7 Table 8

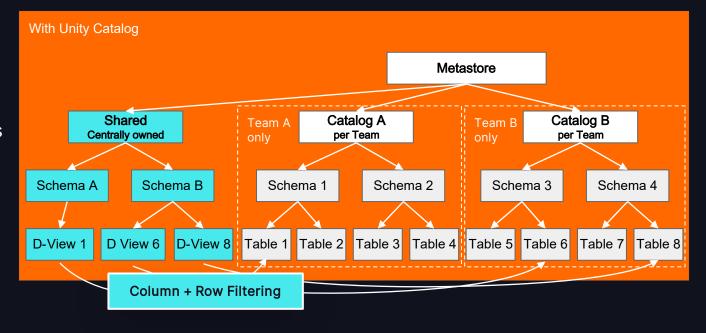
After



Team Catalogs + Shared Catalog

- "Shared" Catalog
- Schema per Team
- Contains Dyn. Views
- RLS / CLS in Views
- SDAC Integration

After



Centrally Managed Dynamic View

```
# created by publishing workflow
CREATE TABLE my_table1
CREATE OR REPLACE VIEW shared sales orders AS
SELECT
  non_pii_col1,
  non_pii_col2,
  CASE WHEN is_account_group_member('sales.orders_pii')
    THEN email ELSE NULL END AS email
FROM
  sales_team_cat.int_schema.sales
WHERE
  is_account_group_member('sales.orders_all')
  OR merchant_id = 'ZALANDO'
```

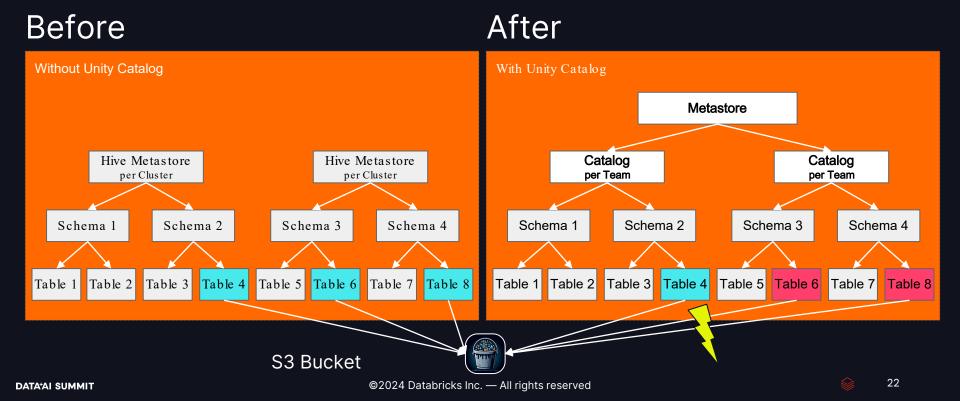
- Owner by central team
- Based on data classification
- Created after publishing
- Access managed by SDAC





CHALLENGES FOR OUR ADOPTION

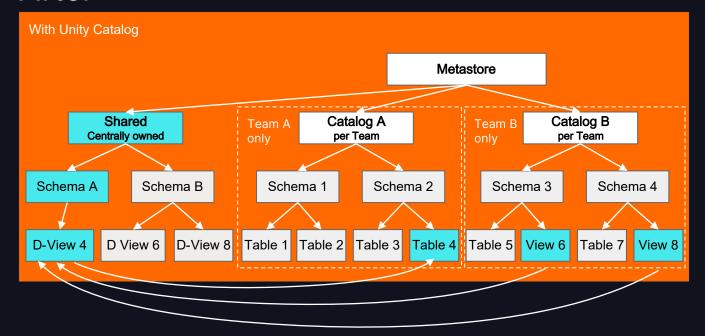
Only One External Table Can Point To a Specific S3 Path



Unique Table per S3 Path

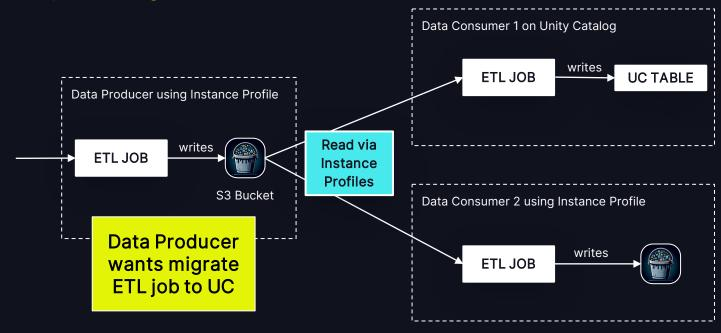
- All data shared via Shared Catalog, not via S3 path
- Inform teams during migration
- Dependency to owner to create table first
- Push owners of major datasets

After



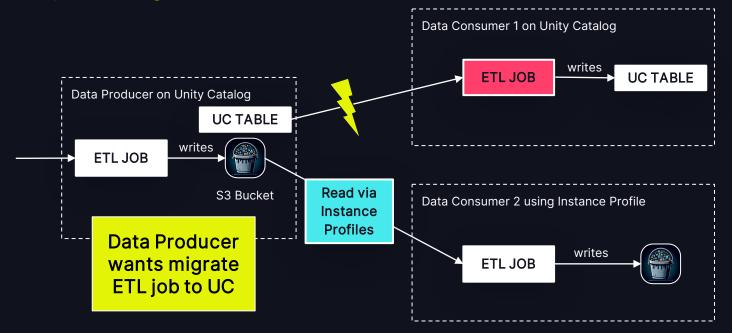
CHALLENGES FOR OUR ADOPTION

Unity Catalog Permissions Overwrite Instance Profile Permissions



CHALLENGES FOR OUR ADOPTION

Unity Catalog Permissions Overwrite Instance Profile Permissions

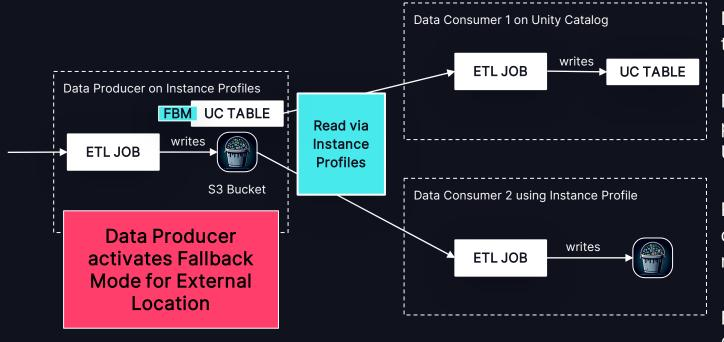


Existing instance profile permissions are ignored for UC consumer 1.

Unity Catalog permissions immediately apply.

Creates inter-team dependencies for migration.

External Locations with Fallback Mode



New Fallback Mode to the rescue

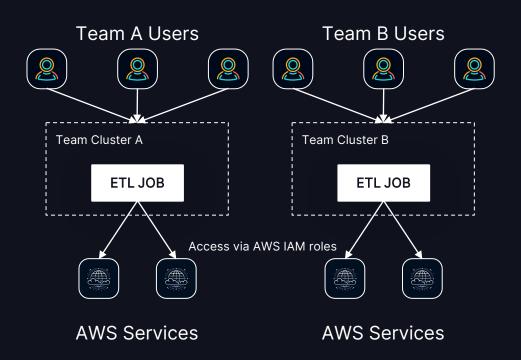
Falls back to instance profile permissions if UC permissions fail

Removes dependencies during migration

Expected delivery in Q2 2024

CHALLENGES FOR OUR ADOPTION

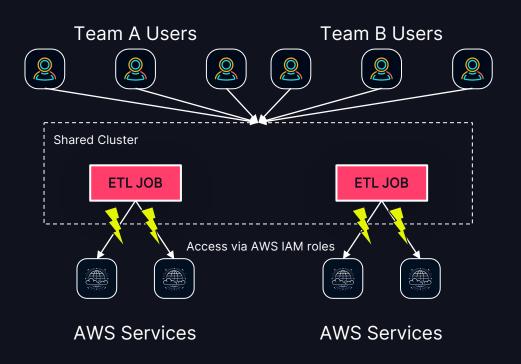
No Individual AWS Credentials on Shared Clusters



Team clusters can access individual AWS services by assuming AWS IAM roles

CHALLENGES FOR OUR ADOPTION

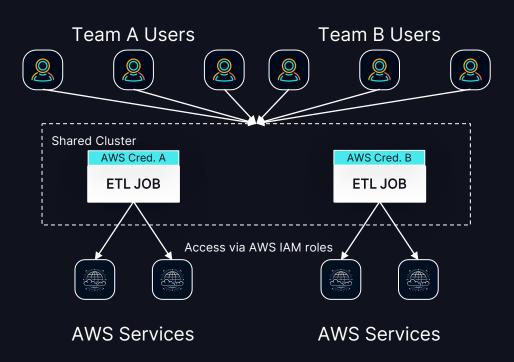
No Individual AWS Credentials on Shared Clusters



No individual AWS credentials on shared clusters

Access to AWS services either shared or denied

New Cloud Service Credentials



Individual AWS credentials on shared clusters

Expected in private preview soon

Summary

- Users can create resources (catalogs, external locations, service princials) via AWS Service Catalog
- A catalog is always owned by one team
- Special "shared" catalog for shared data
- Inside shared catalog, Dynamic Views pointing to source tables in team catalogs
- Dynamic Views do CLS and RLS
- Cloud Service Credentials for AWS access on shared clusters



WHAT IS THE MIGRATION PATH ?



Basic Principles

Leverage Unity Catalog



Try to benefit from Unity Catalog features as early as possible to boost productivity and security.

Migration in Isolation



Teams can migrate to Unity Catalog in isolation with little to no dependencies to other teams and their migration speed.

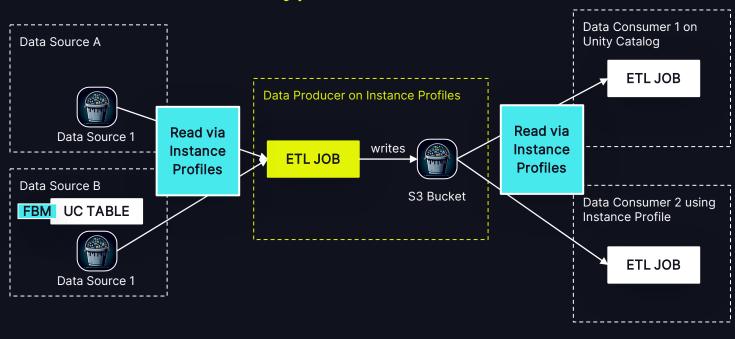
Automation



We prefer central automation over decentral manual processes to keep migration effort for teams low.

33

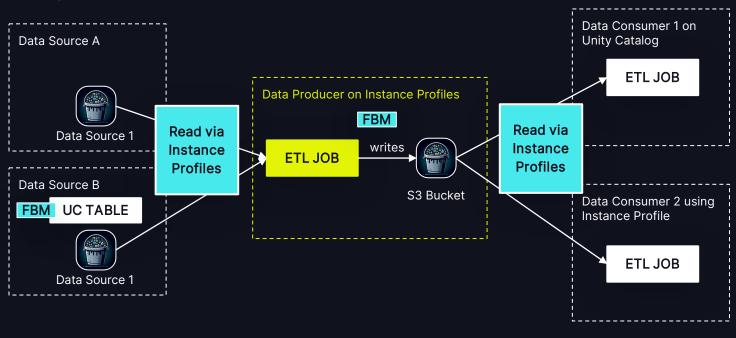
For Data Producers - Typical Case



All combinations possible

Data sources and data consumers can be using Instance Profiles or Unity Catalog

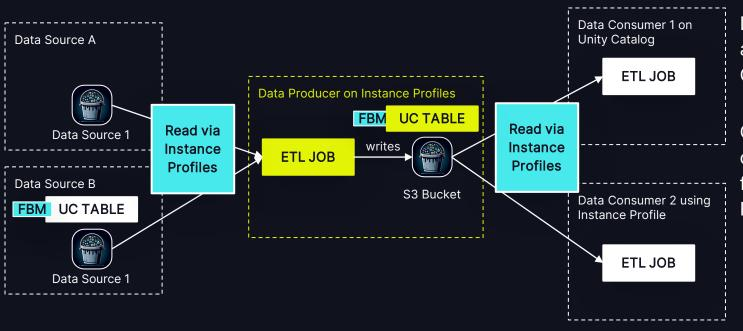
Step 1 - Activate UC and Fallback Mode



Data Producer activates Unity Catalog for the job.

Create External Location with Fallback Mode activated.

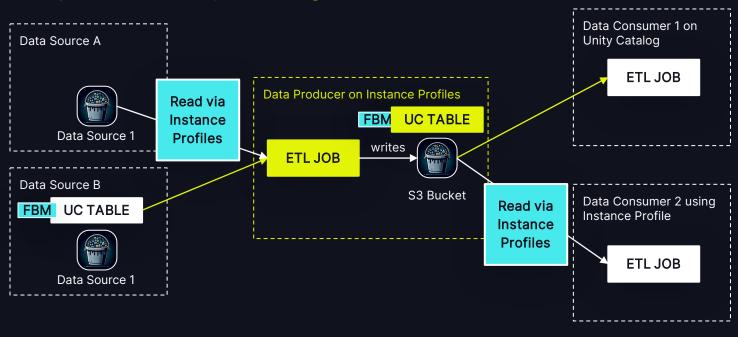
Step 2 - Create Table



Data Producer creates a table in Unity
Catalog

Or use SYNC command to sync from existing HiveMetastore

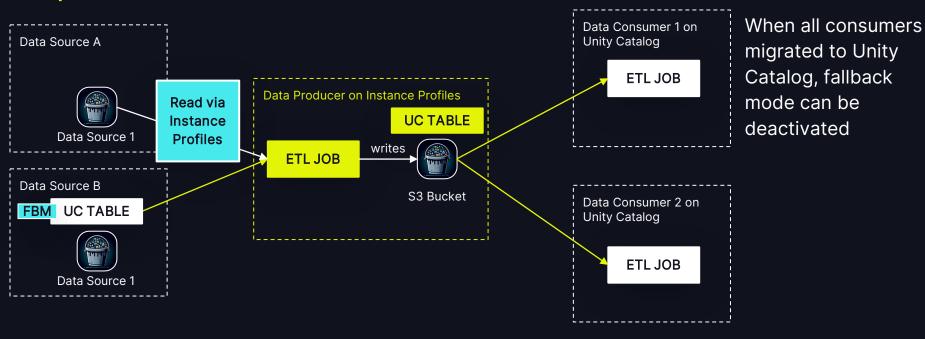
Step 3 - Get Unity Catalog Permissions



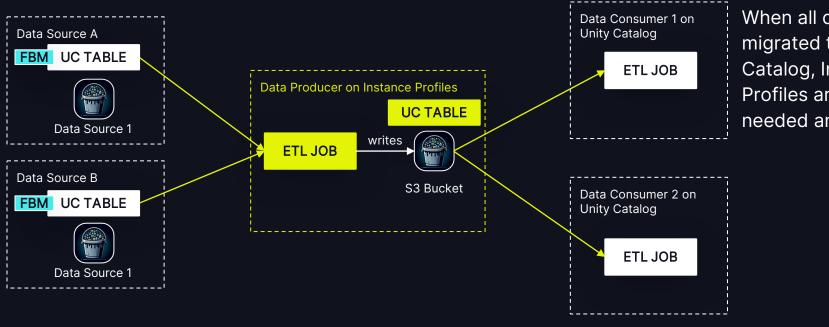
Use SDAC process to get access to data sources

Change jobs to directly consume from Unity Catalog tables

Step 4 - Deactivate Fallback Mode



Step 5 - Finish Migration




When all data sources migrated to Unity Catalog, Instance Profiles are not needed anymore

MIGRATION STATUS

Will Be a Long Way

- Started with pilot team
- Self-service deployment is ready
- SDAC integration to be finished
- Pushing major data producers
- Whole migration will take multiple quarters





Big Thanks to

Zalando Data Transformation Team:
Hiroki Yonetani, Dejan Simic, Pavel
Knapek (EPAM), Aruba Khan, Stefan
Bojarowski, Aykut Akin

Databricks (for endless support sessions):

Marcin Wojtyczka, Ivan Trusov,


Lars George, Todd

Greenstein, Paul Roome,

Mareike Kretschmer, Luba Bohad



Thank you



Questions?